Air conditioner remote control TV remote control Power swich ON / OFF Input switching **VDAIKIN Automatic** Stop Mute 11 12 Channel Cooling Dry 自動 停止 Volume Heating 送風 Sleep Timer Wind circulation 風量 **≪**₹21-7) Language switch Wind volume 風向上下 おやすみ → 一時停止 II 3桁入力 Temperature control Subtitles 室温パトロール Wind direction U-NEXT ABEMA Sleep Timer Timer ON / OFF / · Cancel

Ampere Breaker


An ampere breaker will trip if too much electricity is used throughout the house.

For this reason, turn off all electrical appliances that you are using.

After that, turn the ampere breaker on.

If you use electrical ppliances in the same way as before the breaker tripped, there is a high chance that it will trip again, so turn them on one by one to avoid using too much at once.

Breaker



※Please do not use hair dryers, electric kettles, and microwaves at the same time, as this will cause the circuit breaker to trip.

Safety Breaker

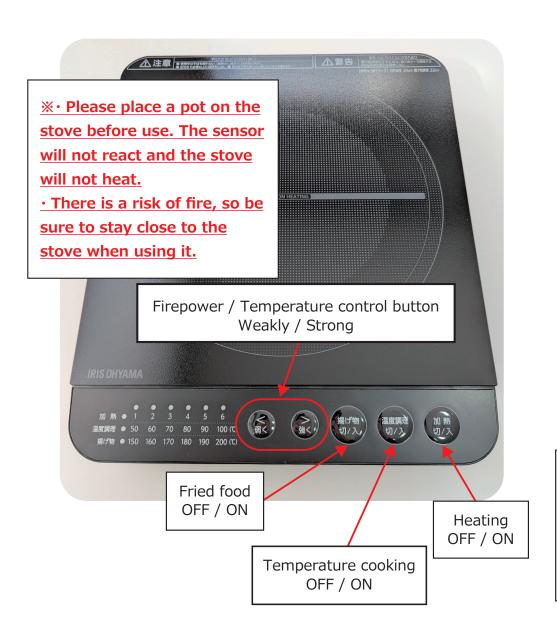
The power has been tripped due to excessive use of electricity in that room, so turn off all electrical devices in the room.


Then turn the safety breaker on.

Earth leakage breaker


- 1.Turn off all safety breakers once
- 2.Turn on the earth leakage breaker
- 3.Turn on the safety breakers one by one
- 4.If the earth leakage breaker trips again during the process, there is a high possibility that the circuit that was turned on at the time is leaking
- 5.Turn off the safety breaker of the circuit with the leak
- 6.Turn on the earth leakage breaker again
- 7. Turn on the safety breakers of the circuit other than the one with the leak
- 8.If you cannot determine the cause, or if it is likely due to deteriorated wiring, contact the management company and have them deal with the problem.

Induction stove Microwave Oven

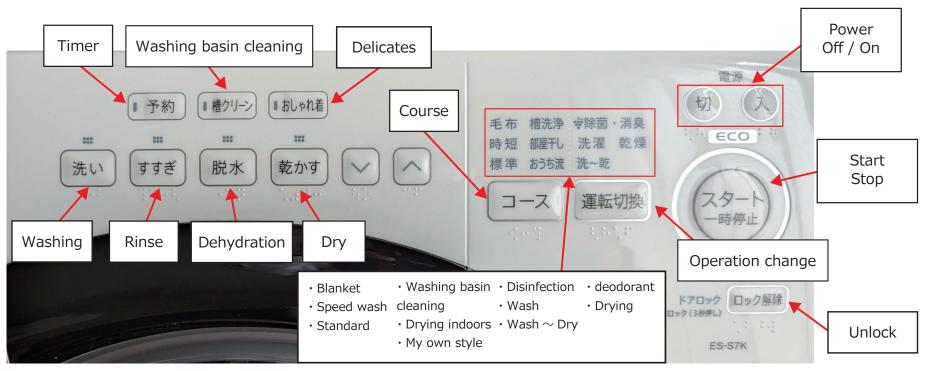




Washlet



Washing Machine



[Where to put detergent]



